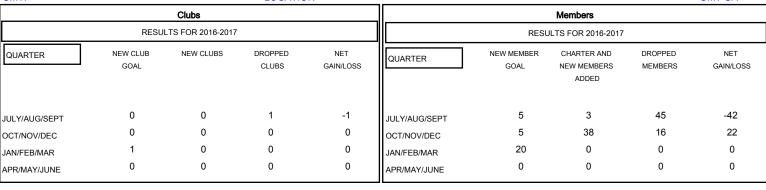


## MONTHLY MEMBERSHIP PROGRESS REPORT

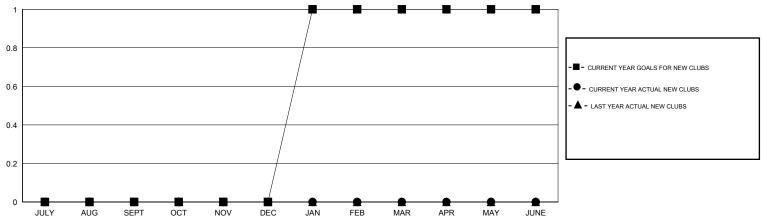
## District A 2

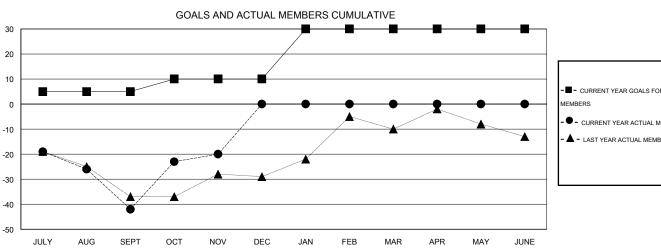
Results as of: 11/30/2016

**CHRIS LEWIS LOCATION ONTARIO**  $\mathsf{GMT}\;\mathsf{CA}\;2$ 



## GOALS AND ACTUAL NEW CLUBS CUMULATIVE





-■- CURRENT YEAR GOALS FOR NEW MEMBERS				
- ● - CURRENT YEAR ACTUAL MEMBERS				
- ▲ - LAST YEAR ACTUAL MEMBERS				

DROPPED CLUBS: 1	
DROPPED MEMBERS	
DECEASED	14
CLUB CANCELLED	10
OTHER	37
TOTAL	61

18 CLUBS OF 42 ADDED 1 OR MORE NEW MEMBERS	GENDER DISTRIBUTION           MALE         1,107 (88.70%)           FEMALE         141 (11.30%)	
CLICK HERE FOR HEALTH ASSESSMENT DATA	FAMILY UNIT MEMBERS HEAD OF HOUSEHOLD	114 56 58